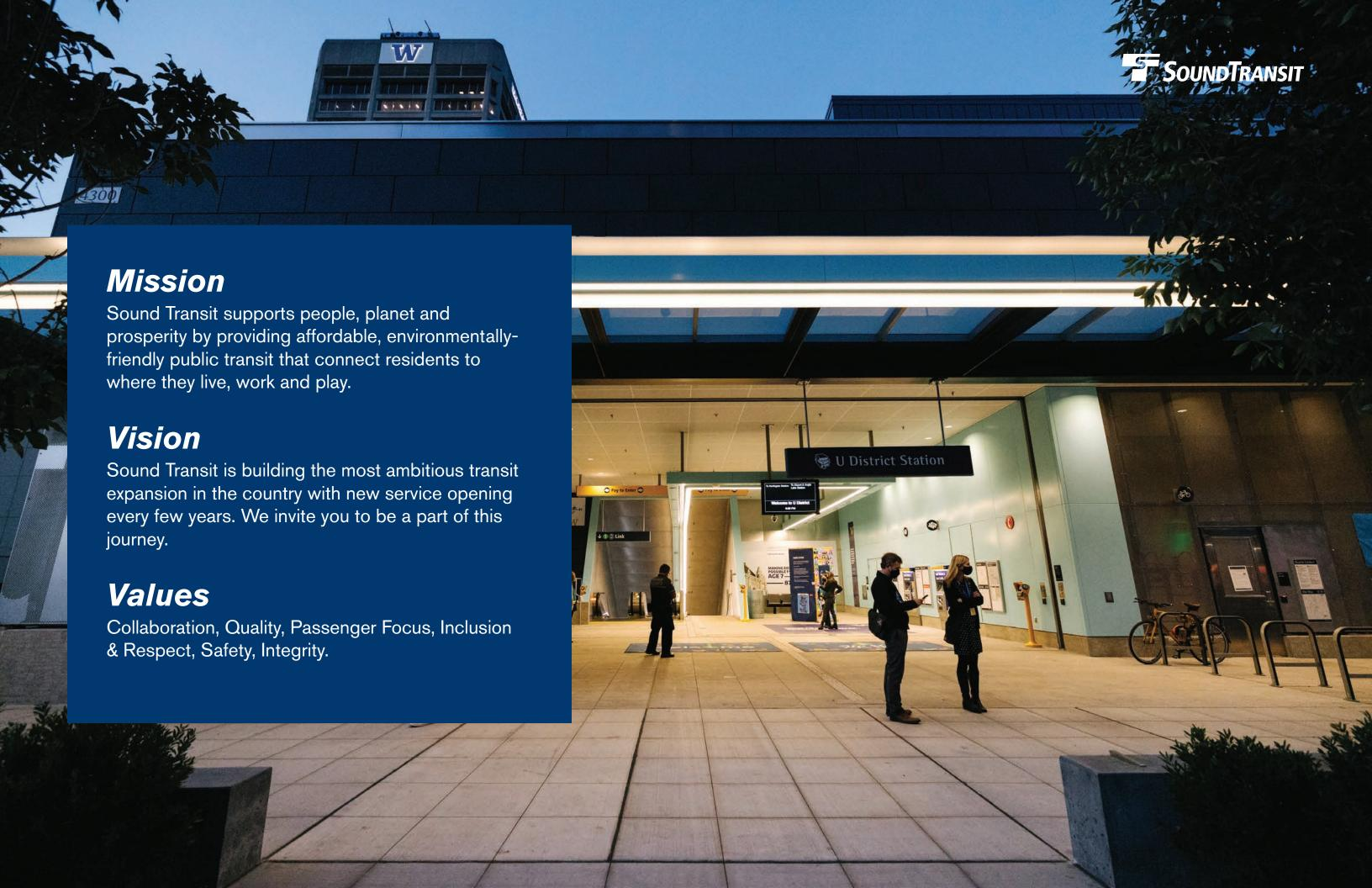






About Sound Transit







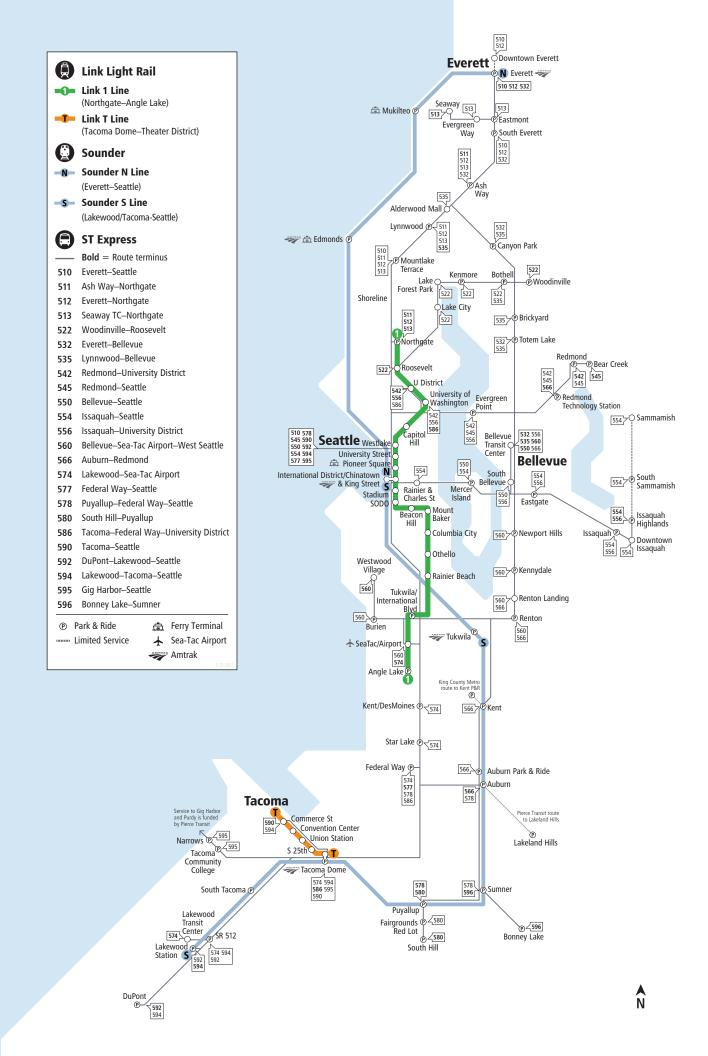




Why Sound Transit



Our System...



Is Growing!





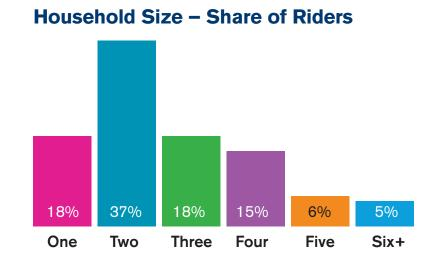




Our Riders

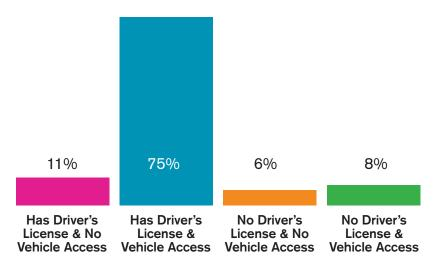
2022 average monthly riders of our system: 2,562,375

Race/Ethnicity **Share of Riders** American Indian/Alaska Native 1% Asian Indian 4% Asian/Asian American 14% Black/African American 8% Hispanic/Latino 7% Middle Eastern or North Africa 1% Multiracial 5% Native Hawaiian/Pacific Island 1% Non-Hispanic White Only 57% Other 3%



Choice and Dependent Riders by Mode Choice Riders **Dependent Riders** Link 1 Line 73% 27% Sounder N 96% **4**% Sounder S **-** 7% 93% STExpress (Local) 70% 30% STExpress (Peak) 90% 10% **Tacoma T Line** 29% 71%

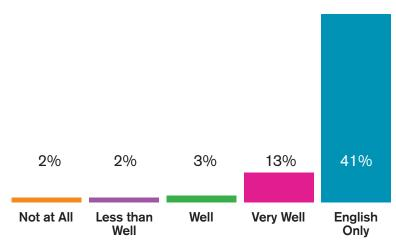




Income Category – Share of Riders



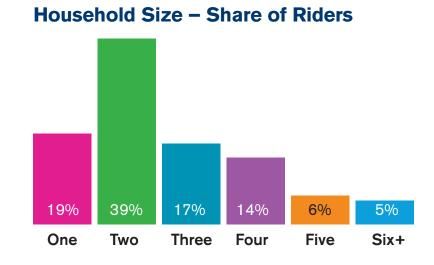
English Proficiency – Share of Riders

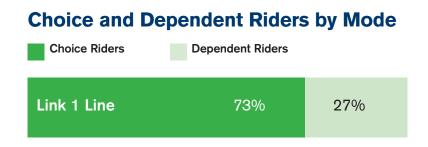




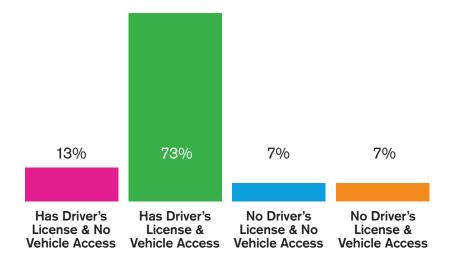
Link Light Rail 1 Line 2022 average monthly riders: 1,891,316

Race/Ethnicity **Share of Riders** American Indian/Alaska Native 1% Asian Indian 2% Asian/Asian American 14% Black/African American 9% Hispanic/Latino 7% Middle Eastern or North Africa 0% Multiracial 6% Native Hawaiian/Pacific Island 1% Non-Hispanic White Only 57% Other 3%





License & Vehicle Access - Share of Riders



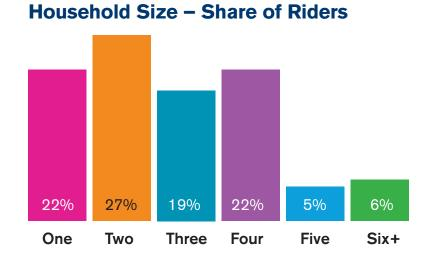
Income Category - Share of Riders





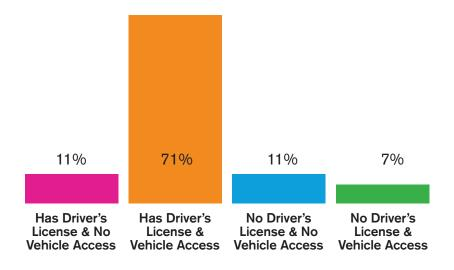
Link Light Rail T Line 2022 average monthly riders: 35,147

Race/Ethnicity **Share of Riders** American Indian/Alaska Native 1% Asian Indian 2% Asian/Asian American 4% Black/African American 9% Hispanic/Latino 8% Multiracial 7% Native Hawaiian/Pacific Island 1% Non-Hispanic White Only 64% Other 4%





License & Vehicle Access - Share of Riders



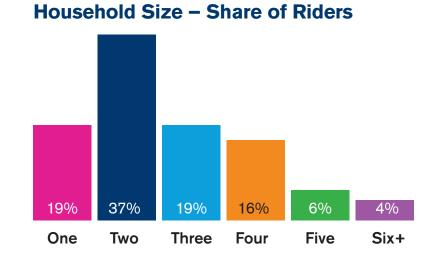
Income Category – Share of Riders

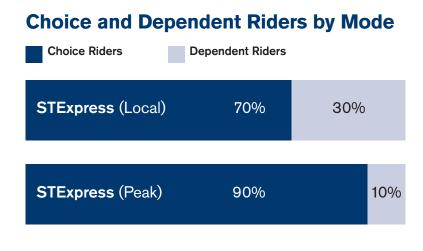




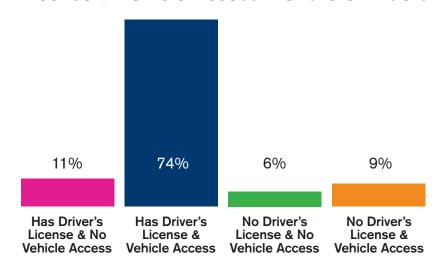
ST Express2022 average monthly riders: 556,193

Race/Ethnicity **Share of Riders** American Indian/Alaska Native 1% Asian Indian 8% Asian/Asian American 16% Black/African American 7% Hispanic/Latino 7% Middle Eastern or North Africa 1% Multiracial 4% Native Hawaiian/Pacific Island 1% Non-Hispanic White Only 54% Other 3%

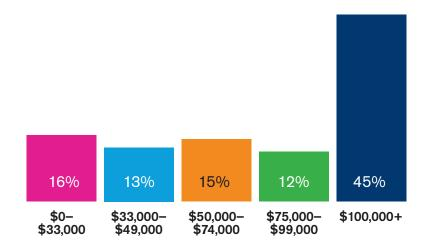




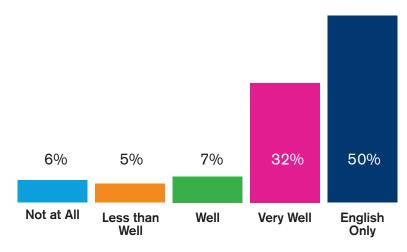
License & Vehicle Access - Share of Riders



Income Category – Share of Riders



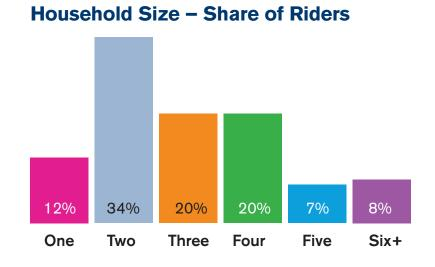
English Proficiency – Share of Riders





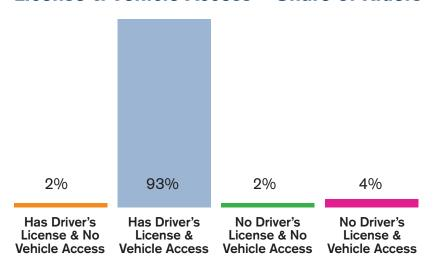
Sounder N S 2022 average monthly riders: 97,15

Race/Ethnicity **Share of Riders** American Indian/Alaska Native 1% Asian Indian 2% Asian/Asian American 9% Black/African American 6% Hispanic/Latino 6% Middle Eastern or North Africa 0% Multiracial 5% Native Hawaiian/Pacific Island 1% Non-Hispanic White Only 66% Other 3%



Choice and Dependent Riders by Mode Choice Riders Dependent Riders Sounder N 96% −4% Sounder S 93% −7%

License & Vehicle Access - Share of Riders

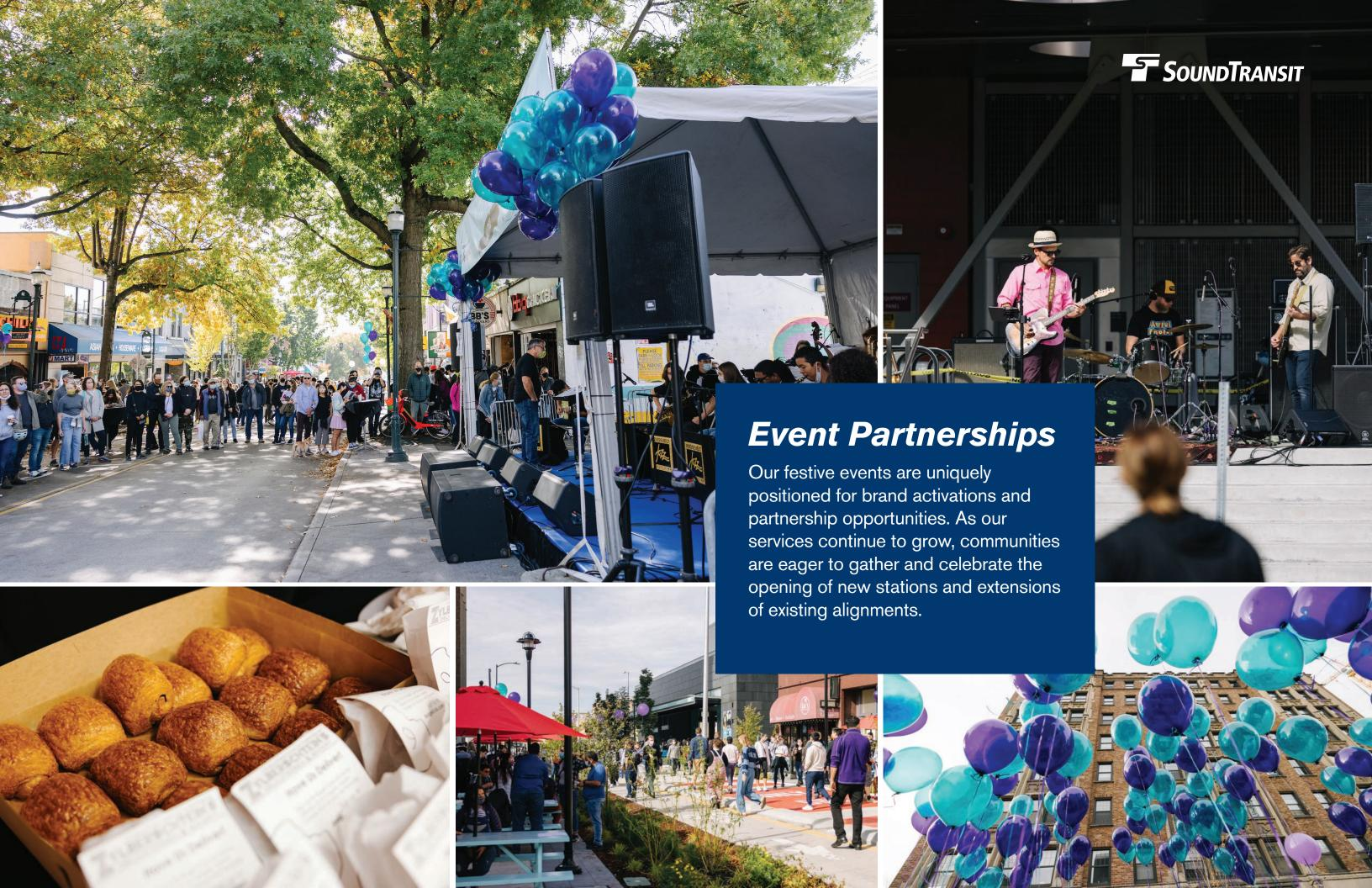


Income Category – Share of Riders





Partnership Opportunities



























Contact Us

Henry Burgess-Marshall

Senior Partnership Development Specialist henry.burgessmarshall@soundtransit.org

206-665-8062



Thank you soundtransit.org

