Completing the Picture Enhanced Service Performance Reporting

Rider Experience & Operations Committee

4/4/2019



ACTION REQUIRED TODAY | None

PRESENTATION FOR: Information | Feedback | Discussion



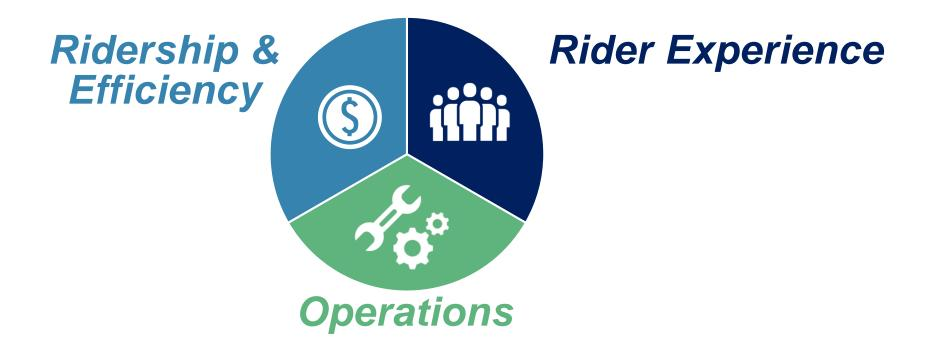
Objectives for 2019

What we are working toward

- Become a data-driven organization making data informed, proactive decisions
- Interactive sessions with REO to highlight performance
- Updated data visualization with clear, easy to understand measurements
- Performance dashboard on soundtransit.org



Enhanced Service Performance Reporting

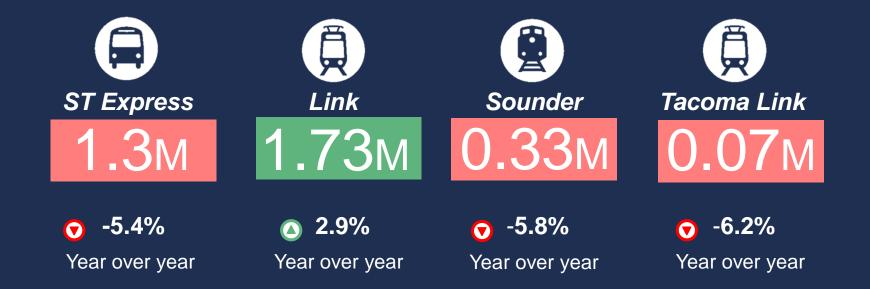






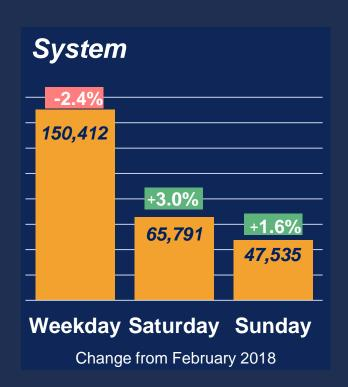
Ridership & Efficiency

Ridership Total February 2019 Boardings



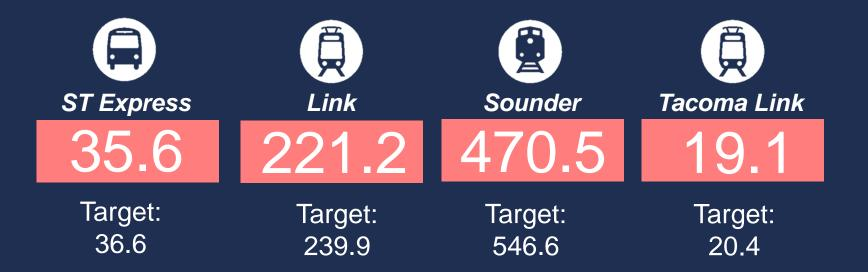
Ridership

Average Daily



	ST Expres	s Link	Sounder	Tacoma Link
		(İ
Weekday	58.3K	72.2K	16.6K	3.1K
	-5.6%	2.1%	-8.1%	-9.1%
Saturday	19.2K	45.2K	-	1.3K
	-4.7%	8.4%	-	-33.1%
Sunday	13.8K	32.7K	-	0.9K
	-1.7%	2.1%	-	53.9%

Passengers Per Trip



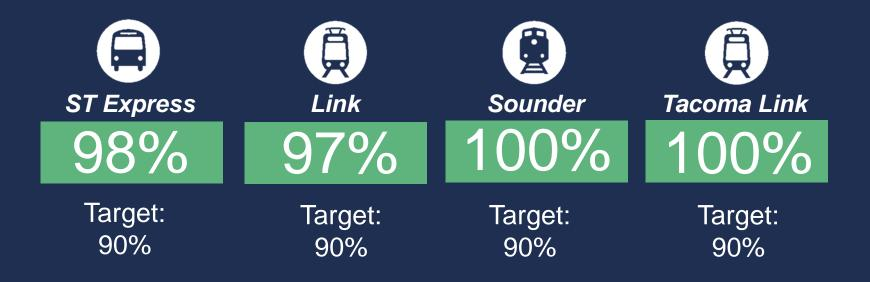


Operations

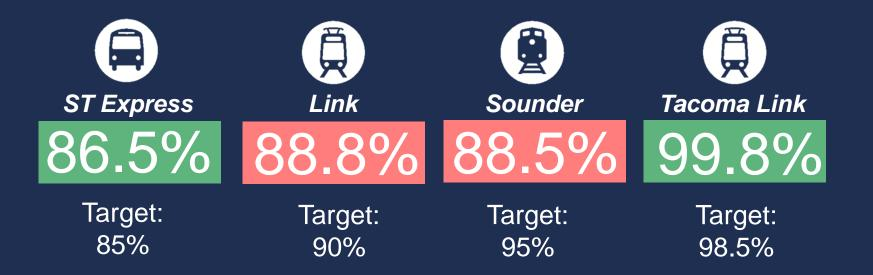
Customer Complaints per 100K Boardings

ST Express	Link 2.1	Sounder 5.7	Tacoma Link
Target: <15	Target: <15	Target: <15	Target: <15

Scheduled Preventive Maintenance



On-time Performance





Rider Experience

Metrics Development Approach

- In-depth presentations to build a shared understanding of metrics
- Review new data and visualization concepts with REO
- Iterate month to month based on interactive conversations
- Develop new metrics and targets

	ingoto	Available	March
		Security	April
0		Safety	May
	Dependable	June	
	Clean	July	
24	¢.	Informed	August

Presentation Schedule



Rider Expectations



Available

I can conveniently access Sound Transit stations and vehicles without encountering barriers. Safe

 \bigcirc

8

I can expect the operational condition of facilities and transit vehicles to be safe and dependable. I can also expect a transit experience free of harassment or threat of violence.

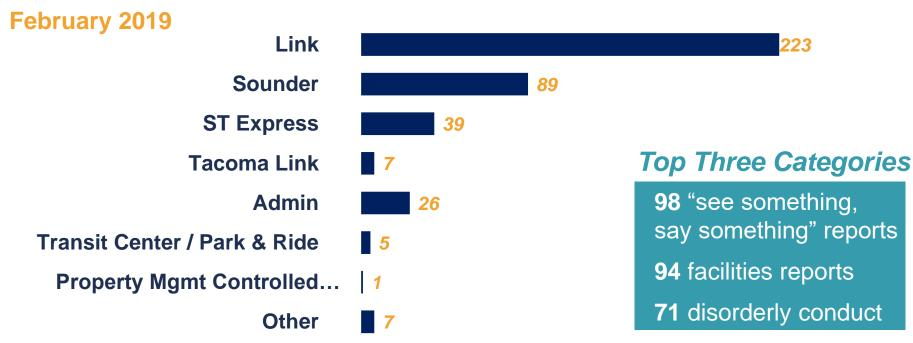
Dependable

Clean

Informed



Security Incidents by Mode







Security Incidents by Station - Link

February 2019	UW Capitol Hill Westlake	25 29 1
	University Street	■ 1
	Pioneer Square	3
	IDS	■ 2
	Stadium	■ 2
	SODO	4
	Beacon Hill	20
	Mount Baker	2
	Columbia City	0
	Othello	2
	Rainier Beach	3
	TIBS	57
	SeaTac	14
	Angle Lake	25





Security Incidents by Station - Sounder

February 2019 Everett 7 Mukilteo 1 Edmonds 0 **King Street Station** 10 Tukwila 1 Kent Auburn 16 Sumner 2 Puyallup -4 Tacoma 0 South Tacoma 0 Lakewood Station 2



38



Security Incidents by Station – ST Express

February 2019







I can expect the operational condition of facilities and transit vehicles to be safe and dependable. I can also expect a transit experience free of harassment or threat of violence.





Available

Metric and Scheduled Availability

Security incidents by mode	Now
Security incidents by station	Now
Security incidents by type	Now
Safety measures	May





soundtransit.org
f <> O