Safety Department

Annual update

4/22/21





Our goal

Deliver a safe passenger experience



Today we'll review

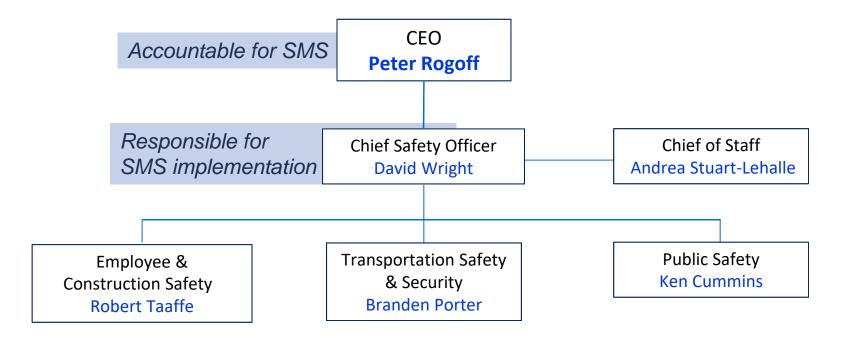
- Design for growth organizational changes
- 2020 Passenger Experience Survey results
- Public safety
- Transportation Safety and Security
- Risk mitigation Point Defiance Bypass
- COVID-19 safety response
- Employee Health and Safety
- Construction Safety

<u>Note</u>: No Board action needed for the information described today.





Safety Department structure & divisions





Passenger experience

2020 Passenger Experience Survey

Activity #5 questions (Safety)

 How can Sound Transit can *improve feelings of personal safety* at our stations, platforms and bus stops?



How can Sound Transit Security better support passengers' journeys?





2020 Passenger Experience Survey, cont.





Liahtina

Feedback: Areas of passenger concern

- Actions or behaviors of other passengers
- Actions of other people (non-passengers)
- Conditions of transit facilities and vehicles
- ST Security/staff presence
- COVID-19 measures





2020 Security incidents

| | 2019 | 2020 |
|-------------------|------|-------|
| Assault | 75 | 126 |
| Vandalism | 981 | 1,253 |
| Biohazard | 2074 | 2,151 |
| Medical | 770 | 692 |
| NDR/ Loitering | 3928 | 5,013 |

* Red background indicates increase over 2019

Insights:

- Assaults are most common crime against individuals
- Assaults very low in number
- **Biohazards** and **vandalism** spike in Q2 2020
- Most calls: Non-destination Riders/loiterers



Passenger safety highlights

COVID-19 response:

- Mask distribution on vehicles, at stations, through partner agencies
- Communication to public
- Masks in every car (Sounder & Link)
- Signage & station announcements
- Clear protocol for interventions
- Federal mask mandate February 2021
- Current compliance averaging at 98%







Transportation Safety & Security

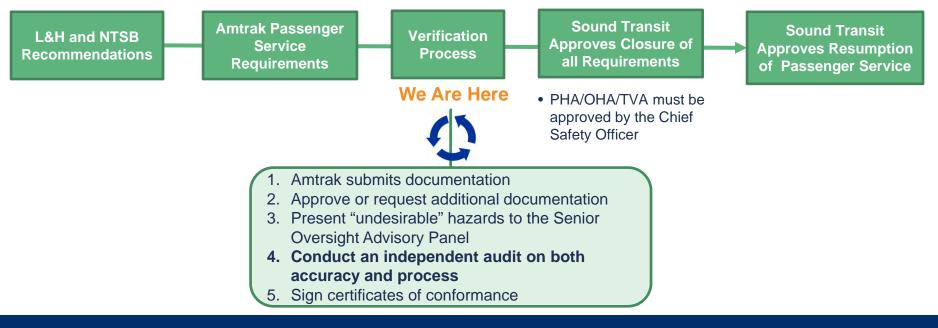
TSS: Centralizing Safety and Security Risk





PDB Safety Certification Process Overview

Safety drives review and approval of documentation and resumption of service





Point Defiance Bypass Safety Measures

- Positive train control (PTC)
- PTC cut-out protocol
- Step down speed
- Additional signage
- Crew focus zone
- Training enhancements
- Emergency responder training





2020 Collision data 2019 comparative

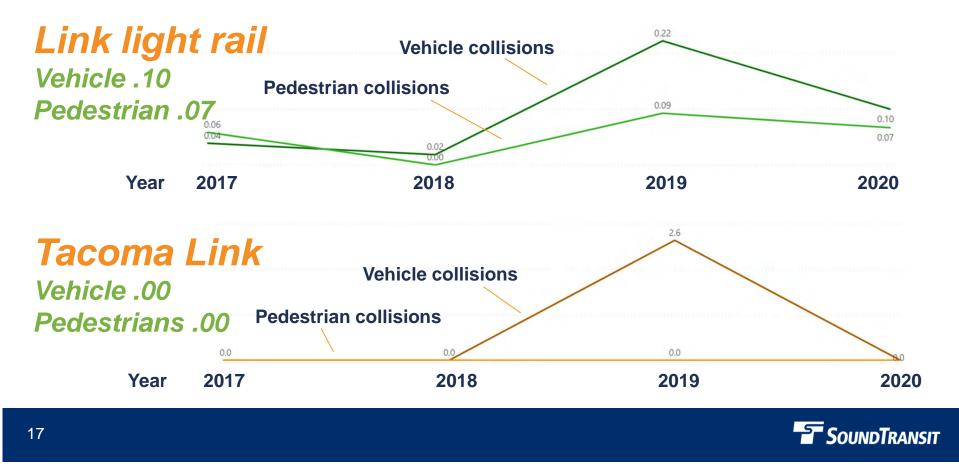
| | 2019 | | 2020 | |
|------------|------------|---------|------------|---------|
| (Service) | Pedestrian | Vehicle | Pedestrian | Vehicle |
| ST Express | 2 | 14 | 4 | 10 |
| Link | 5 | 12 | 3 | 4 |
| TLink | 0 | 2 | 0 | 0 |
| Sounder | 4 | 3 | 4 | 1 |







2020 Collisions, rate per 100,000 VRMs



ST Express Pedestrian collisions 0.12 0.09 Vehicle .09 0.07 Pedestrian .03 **Vehicle collisions** 0.04 0.03 0.02 0.02 0.00 Year 2017 2018 2019 2020 Sounder 0.26 Vehicle .07 0.18 0.13 **Pedestrian**.26 0.10 **Pedestrian collisions** 0.04 0.07 **Vehicle collisions** 0.00 0.00 Year 2020 2017 2018 2019 18

2020 Collisions, rate per 100,000 VRMs

Employee and Construction Safety

Employee Safety COVID-19

2020 measures

- Approx. 91% of employees working remotely (Only ~100 "essential worker" employees reporting)
- Restricted campus access
- Safety training required to access campus

2021 additional measures

- Self-screen before entering
- Back-to-Work messaging



ST/Contractor COVID-19 Data

| | 2020 | 2021 | | | | | |
|------------------------------|----------------|------------------|--|--|--|--|--|
| Percentage of reported cases | | | | | | | |
| Sound Transit | 1.6% | 0.5% | | | | | |
| Contractor staff | 3.4% | 1.9% | | | | | |
| Tri-county area cases | 165,000 | 10,400 | | | | | |
| Current COVID status | | | | | | | |
| Allowed office capacity | Essential only | 50% (25% Pierce) | | | | | |
| Face covering | Mandatory | Mandatory | | | | | |
| Distancing | 6 feet | 6 feet | | | | | |
| Vaccines | Essential only | Supply available | | | | | |



Construction Safety COVID-19 management plans

- Required all ST contractors to submit COVID-19 management plans.
- Plans reviewed and accepted with criteria derived from DOSH, L&I and CDC.
- Verified contractor training and availability
 of required hygiene stations, PPE and ability to maintain 6-ft. separation.



• Construction trades and crafts eligible for vaccinations (March 31).



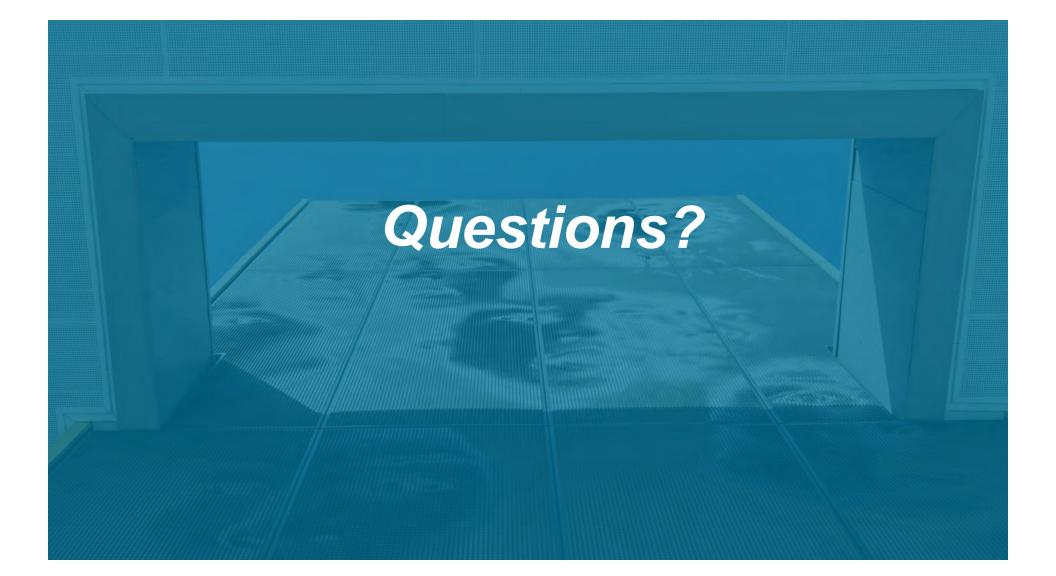


Construction and Employee Safety Data

WA State and National comparative

| | 2019 | | 2020 | | | |
|------------------------------|--------------------|------------|---------------|------------|--|--|
| | Sound Transit | Contractor | Sound Transit | Contractor | | |
| Recordable Injury Rate (RIR) | | | | | | |
| | 0.37 | 2.42 | 0.10 | 1.89 | | |
| WA State | 2.9 | 6.0 | 2.9 | 5.7 | | |
| National | 4.5 | 3.0 | 4.5 | 2.8 | | |
| | Lost Time Injuries | | | | | |
| | 0.37 | 0.57 | 0.00 | 0.20 | | |
| WA State | 1.9 | 1.9 | 1.9 | 2.8 | | |
| National | 3.0 | 1.2 | 3.0 | 2.5 | | |





Thank you.



soundtransit.org
f Y O