2024 Proposed Budget and TIP

System Expansion Committee 11/09/2023



Why we are here

Today we are here to provide information

- Proposed 2024 Budget summary
- 2024 Budgets and TIP within the System Expansion Committee's purview
 - System Expansion Projects: Link, Tacoma Link, Sounder, Regional Express and Stride
- Budget timeline and next steps

Budgets within Committee purview

Committee	Budget/TIP Sections
Rider Experience and Operations	 Transit operations Non-system expansion projects (State of Good Repair, Enhancement, and Administration)
System Expansion	 System expansion projects – Link, Tacoma Link, Sounder, Regional Express, and Stride
Executive	 System expansion projects – systemwide Debt service and other costs
Finance and Audit Committee	Other committees recommend budget to FAC; FAC recommends to Board



2024 Proposed budget - summary

Executive summary – revenues and financing

(In millions)

TOTAL REVENUES - 2024 Proposed Budget						
	Forecast	Budget	% Variance	Proposed	% Change	
CATEGORY	2023	2023	2023F to 2023B	2024	2023B to 2024B	
TAX REVENUES	\$2,318.7	\$2,295.5	1.0%	\$2,397.6	4.4%	
PASSENGER FARE REVENUES	51.8	52.4	-1.1%	59.4	13.5%	
GRANTS & LOCAL CONTRIBUTIONS	515.9	283.0	82.3%	216.7	-23.4%	
INVESTMENT INCOME	136.0	40.4	236.6%	115.0	184.7%	
MISCELLANEOUS REVENUES	17.1	10.9	57.3%	16.7	53.4%	
BOND & TIFIA LOAN PROCEEDS	994.6	.0		93.3		
Grand Total	\$4,034.2	\$2,682.2	50.4%	\$2,898.8	8.1%	

- Tax revenue: 4.4% above 2023 budget
- Fares: East Link Starter Line and Lynnwood opening
- Grants: 2024 lower due to funds accelerated in 2023 originally assumed for 2024
- Bonds and TIFIA: Hilltop TIFIA draw

Executive summary – expenditures

TOTAL EXPENDITURES - 2024 Proposed Budget Budget % Variance **Proposed** % Change **Forecast CATEGORY** 2023 2023 2023F to 2023B 2024 2023B to 2024B **MODAL OPERATING EXPENSES** \$455.3 \$495.3 8.1% \$634.2 28.0% 2.010.9 2.047.9 1.8% 1.850.7 -9.6% SYSTEM EXPANSION PROJECTS 236.0 9.7% 17.4% **NON-SYSTEM EXPANSION PROJECTS** 261.3 306.7 0.0% -21.6% **DEBT SERVICE** 229.4 229.4 179.7 23.1 -13.7% -15.7% **TAX COLLECTION & FEES** 26.2 19.4 **CONTRIBUTIONS TO PARTNER AGENCIES** 5.0 5.0 0.0% -100.0% -22.9% **LEASES** 15.9 16.8 5.5% 12.9 10.6 19.0 78.5% AGENCY CONTINGENCY OTHER NON-OPERATING EXPENSES .6 6.6% 2.4% .6 **Grand Total** 3.6% \$3,023.3 -2.2% \$2,979.2 \$3,089.9

- Existing cash balance from 2023 TIFIA draws will be used to balance sources and uses, reducing our net cash position
- Agency contingency is 3% of proposed modal operating budget to help mitigate risks in escalating transportation costs

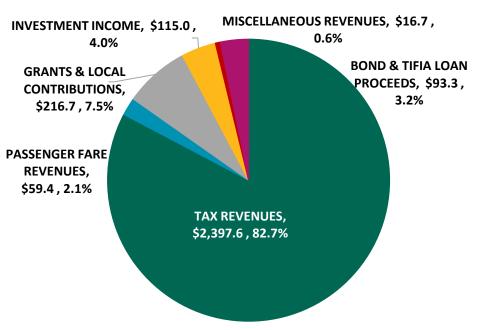


^{*2023} budget includes changes to the 2023 adopted budget due to Board actions.

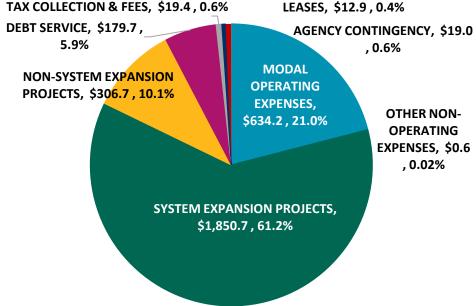
Proposed 2024 Budget

Sources lower than expenditures, gap will be covered by existing cash balance.

Sources: \$2.9B



Expenses: \$3.0B



System expansion by Project – 2024 Budget

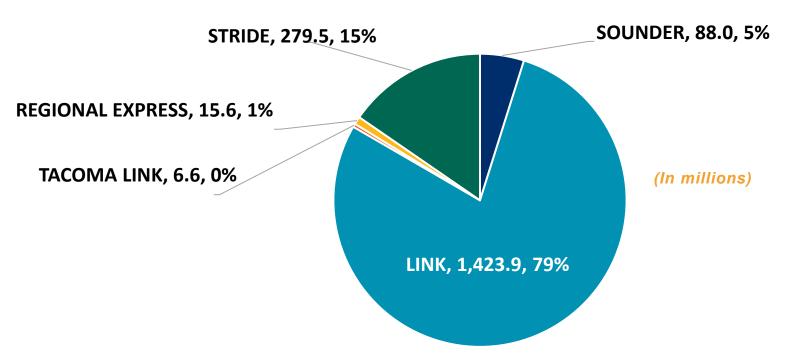
System expansion – modal: \$1,809M

SYSTEM EXPANSION PROJECT EXPENSES - 2024 Proposed Budget						
	Forecast	Forecast Budget % Variance Proposed % Change				
CATEGORY	2023	2023	2023F to 2023B	2024	2023B to 2024B	
SOUNDER	65.3	76.7	14.8%	88.0	14.9%	
LINK	1,657.5	1,664.3	0.4%	1,419.5	-14.7%	
TACOMA LINK	21.5	28.0	23.4%	6.6	-76.6%	
REGIONAL EXPRESS	23.0	34.6	33.3%	15.6	-54.9%	
STRIDE	204.0	204.0	0.0%	279.5	37.0%	
SYSTEMWIDE	39.5	40.2	1.7%	41.5	3.1%	
Grand Total	\$2,010.9	\$2,047.9	1.8%	\$1,850.7	-9.6%	

- Decrease in annual Link and Tacoma Link expenditures as projects under construction enter or approach revenue service
- Increase in Stride and Sounder expenditures as construction ramps up



System expansion (modal) 2024 Budget: \$1,809 million



Link Projects in Planning: \$528.7 million

LINK PROJECTS IN PLANNING (millions)						
CATEGORY	Forecast	Budget	% Variance	Proposed	% Change	
CATEGORY	2023	2023	2023F to 2023B	2024 Budget	2023B to 2024B	
BALLARD LINK EXTENSION	43.2	67.1	35.5%	94.2	40.3%	
BOEING ACCESS RD INFILL STATION	.5	4.1	87.5%	3.7	-9.0%	
EVERETT LINK EXTENSION	16.4	49.8	67.1%	42.9	-13.9%	
GRAHAM ST INFILL STATION	.3	1.7	83.8%	1.8	5.8%	
NORTH CORRIDOR MOW	19.7	8.8	-122.5%	4.5	-48.6%	
SERIES 3 LRV	2.3	1.3	-72.6%	9.8	629.0%	
TACOMA DOME LINK EXTENSION & OMFS	51.4	138.1	62.8%	265.3	92.1%	
WEST SEATTLE LINK EXTENSION	13.9	23.9	41.7%	106.6	345.0%	
Grand Total	\$147.8	\$294.9	49.9%	\$528.7	79.3%	

- West Seattle and OMFS planning to begin major ROW purchases
- Continuation of environmental review for Ballard, Tacoma Dome, Everett, and Graham and Boeing Access Infills
- Series 3 LRV preparing RFP for car builders



Link Projects in Construction: \$897.4 million

LINK PROJECTS IN CON	STRUCTION	(millions)			
CATEGORY	Forecast	Budget	% Variance	Proposed	% Change
CATEGORI	2023	2023	2023F to 2023B	2024 Budget	2023B to 2024B
DOWNTOWN REDMOND LINK EXT	231.6	236.3	2.0%	152.6	-35.4%
EAST LINK	177.9	133.2	-33.5%	117.9	-11.5%
FEDERAL WAY LINK EXTENSION	534.3	410.1	-30.3%	278.3	-32.1%
HILLTOP TACOMA LINK EXTENSION	21.5	28.0	23.4%	6.6	-76.6%
LINK O&M FACILITY EAST	5.9	3.6	-67.3%	2.8	-21.8%
LRV FLEET EXPANSION	95.1	121.5	21.8%	93.5	-23.1%
LYNNWOOD LINK EXTENSION	426.0	431.1	1.2%	149.4	-65.3%
NE 130TH STREET INFILL STATION	29.0	26.9	-7.8%	84.8	214.6%
NORTHGATE LINK EXTENSION	9.8	6.1	-62.2%	11.1	82.9%
OTHER IN-SERVICE	.1	.6	84.2%	.5	-10.0%
Grand Total	\$1,531.2	\$1,397.4	-9.6%	\$897.4	-35.8%

- Decreased spending as projects reach or approach revenue service
- NE 130th infill station to continue station finishes construction

Sounder, Regional Express, and Stride Projects in Planning: \$28.9 million

(In millions)

SOUNDER, REX, AND STRIDE PROJECTS IN PLANNING (millions)					
CATEGORY	Forecast	Budget	% Variance	Proposed	% Change
	2023	2023	2023F to 2023B	2024 Budget	2023B to 2024B
Sounder					
DUPONT EXTENSION	1.4	1.9	27.2%	3.3	76.3%
LAKEWOOD STATION IMPROVEMENTS	2.0	2.0	2.4%	2.3	15.0%
SOUNDER MAINTENANCE BASE	.6	1.2	53.4%	.7	-46.4%
SOUNDER SOUTH CAPACITY EXPN	4.1	5.3	22.4%	7.2	36.9%
SOUTH TACOMA ACCESS IMPROV	2.0	2.1	1.1%	1.9	-9.6%
TDS PARKING AND ACCESS IMPROV	.0	.0	40.9%	.3	819.4%
Regional Express and Stride					
RAPIDRIDE C and D	20.3	26.0	21.8%	12.5	-51.8%
OTHER	.4	6.2	93.2%	.7	-88.7%
Grand Total	\$30.8	\$44.7	31.1%	\$28.9	-35.3%

 Continuation of environmental review for DuPont Ext, Sounder South Capacity Exp, and Lakewood, South Tacoma, and Tac Dome Parking and Access Improvements

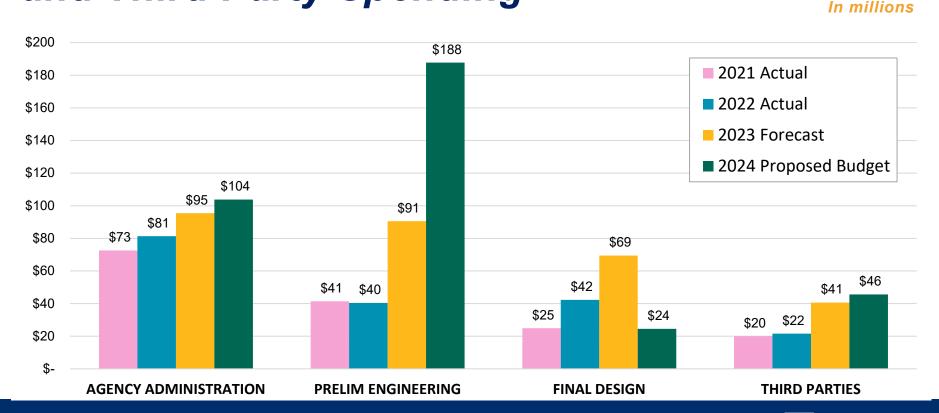
Sounder, Stride, and REX Projects in Construction: \$354.3 million

SOUNDER, REX, and STRIDE PROJECTS IN CONSTRUCTION (millions)					
CATEGORY	Forecast	Budget	% Variance	Proposed	% Change
CATEGORI	2023	2023	2023F to 2023B	2024 Budget	2023B to 2024B
Sounder					_
PUYALLUP STATION IMPROVEMENTS	3.8	3.5	-8.3%	.9	-75.0%
SOUNDER FLEET EXPANSION	7.0	8.8	20.3%	6.0	-31.9%
SUMNER, KENT & AUBURN SPAI	44.3	51.5	14.0%	65.5	27.1%
Stride and Other In-Service Projects					
I-405 BRT	122.0	122.0	0.0%	174.1	42.7%
SR 522-NE 145th ST BRT	60.7	60.7	0.0%	54.6	-10.0%
BRT MAINTENANCE BASE	21.3	21.3	0.0%	50.5	137.0%
OTHER IN-SERVICE PROJECTS	2.5	2.8	11.1%	2.6	-4.7%
Grand Total	\$261.6	\$270.6	3.3%	\$354.3	30.9%

- Stride projects baselined in 2023 moving forward with more construction
- Sumner, Kent, and Auburn parking access increase construction activities

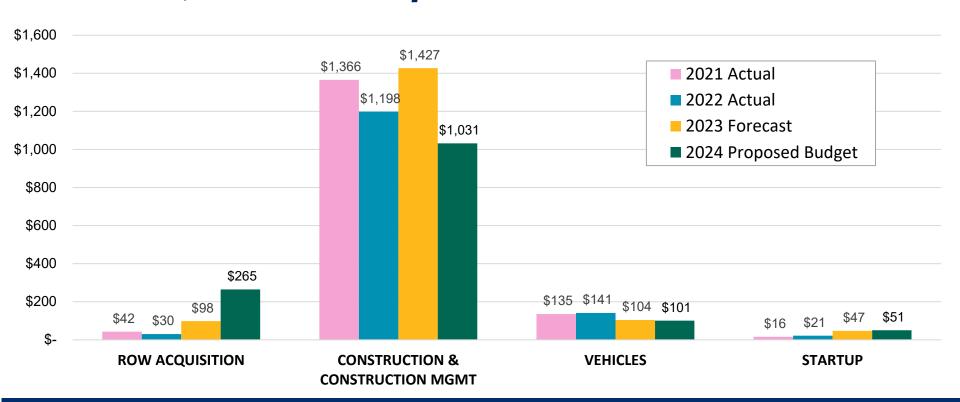


Trends by Phase – Admin, PE, Final Design, and Third Party Spending



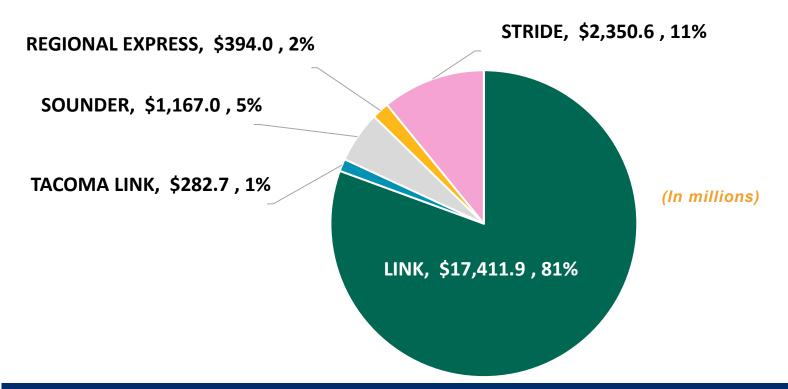
Trends by Phase – ROW, Construction, Vehicles, and Startup

In millions



System expansion changes to authorized allocation

System Exp. (Modal) Proposed 2024 TIP Authorized Allocation: \$21,606 million



Changes to Transit Improvement Plan (modal)

(In millions)

Transit Improvement Plan Expenses - 2024 Proposed Budget				
	Authorized			
CATEGORY	Allocation			
2023 ADOPTED TIP	20,685.7			
STRIDE BASELINE	950.0			
NEW PROJECTS	0.6			
INCREASES TO ALLOCATION	344.5			
DECREASES TO ALLOCATION	-374.4			
2024 Proposed Transportation Plan (MODAL)	21,606.3			

- \$950M for Stride Baseline
- New projects: BRT parking garages
- Increases to allocation for PE and ROW for projects in planning
- Decreased allocation for U Link, Northgate Link, and OMFE due to expected surplus



Budget timeline and next steps

Timeline

October – budget and Financial Plan kickoff

 10/26 – Board Meeting – Overview of Long-Range Financial Plan projections and budget

November – budget overview and property tax levy approval

- 11/2 Executive Committee budget overview
- 11/2 Rider Experience and Operations Committee budget overview
- 11/2 Public hearing budget and property taxes
- 11/9 System Expansion Committee budget overview
- 11/16 Board Meeting request for approval of the property tax levy

Timeline continued

December - budget recommendation and approval

- 12/7 Rider Experience and Operations Committee recommends to FAC
- 12/7 Executive Committee recommends to FAC
- 12/14 System Expansion Committee recommends to FAC
- 12/15 Finance and Audit Committee recommends to Board
- 12/15

 Board adoption of the Proposed 2024 Budget and Transit Improvement Plan



Thank you.



soundtransit.org





